LED Bulb OB150L-35W





- LED replacement for 70~100W Metal Halide lamp
- Ultra-high efficacy of 122 lm/W
- Super light and compact design for easy installation and safety
- Milky type cover for glare prevention
- Mesh application to prevent the inflow of foreign substances
- Ideal for outdoor security light
- Ultraviolet free, no mercury and lead-free RoHS Compliance



SPECIFICATION

• ELECTRICAL

| Wattage | 35 W |
|-------------------|----------------|
| Power Input | AC 120 - 277 V |
| Frequency | 50/60 Hz |
| Power Factor (PF) | > 0.96 |
| THD | < 15% |

CONSTRUCTION

| Dimension | ø 64 x 150 mm | |
|-----------------------|-----------------------------|--|
| Weight | 143 g (0.32 lbs) | |
| Housing | 폴리카보네이트 | |
| Base | E39/40 | |
| Operating Temperature | -20°C ~ 50°C (-4°F ~ 122°F) | |
| Installation Angle | 360° | |

OPTICS

| Lumen Output | 4,270 lm | | | |
|--------------------------|--|--|--|--|
| Efficacy | 122 lm/W | | | |
| Replacement | MH 70 ~ 100 W | | | |
| CCT | 3,000 K | | | |
| LED Package Life time | 50,000 hours (25°C) *LED package life time according to industry standard (LM80). *High operating temperature may shorten life span of LED package and LED lamp. | | | |
| CRI | 82 Ra | | | |
| Beam Angle | 330° | | | |

FEATURES







Save Energy Cost







Mesh Applied



APPLICATION







Park







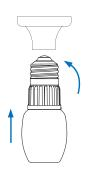
Outdoor Parking Lot

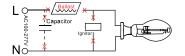


ICEPIPE Corporation



INSTALLATION





Step 1.

Turn off the power before installation. Remove the old ballast, capacitor and ignitor (if existing)



Step 2.

Make sure the alternating current wires are connected to the E26/27 socket directly. (Reattach or replace ground lead if needed.)



Step 3.

Fix the LED into the corresponding socket.

LIGHTING FIXTURE

Recommended

























Downlight

Fully shielded security light Fully shielded Fully shielded security light Fully shielded security light

Small fixture

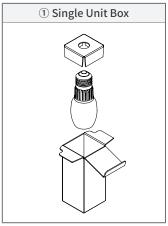
Unsuitable

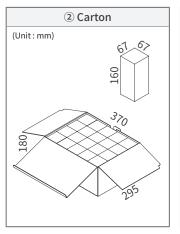
Open luminaire

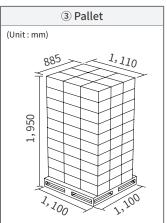
Unshielded

PACKING



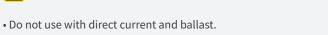


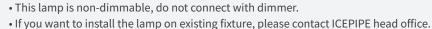




| Туре | ① Single Unit Box | ② Carton | ③ Pallet | 20ft Container-Palletized | Remarks |
|---------------|-------------------|-----------------|-----------------------|---------------------------|--|
| Quantity | 1 | 20 | 1,800 | 18,000 (10 Pallets) | |
| Dimension(mm) | 67 x 67 x 160 | 370 x 295 x 180 | 1,100 x 1,100 x 1,950 | 5,500 x 2,200 x 1,950 | 1 Pallet |
| GWT(kg) | 0.19 | 4.80 | 450 | 4,500 | 3R x 3R x 10L = 90 carton 20 pcs x 90 carton= 1,800 pcs |
| СВМ | 0.0007 | 0.02 | 2.36 | 23.60 | |

WARNINGS





- Mesh-applied products are recommended in airtight fixture. Can be used for open type light fixtures after test.
- Please follow the recommended daily operating hours.
- Please read the instruction manual carefully before installation.

* Please refer to our full warranty terms and contact your sales representative for details.





