LED Bulb OB150Lc-30W







- LED replacement for 70~100W Metal Halide lamp
- Ultra-high efficacy of 135 lm/W
- Super light and compact design for easy installation and safety
- Clear type cover enables greater brightness
- Mesh application to prevent the inflow of foreign substances
- Ideal for outdoor security light
- Ultraviolet free, no mercury and lead-free RoHS Compliance



SPECIFICATION

• ELECTRICAL

Wattage	30 W
Power Input	AC 120 - 277 V
Frequency	50/60 Hz
Power Factor (PF)	> 0.96
THD	< 15%

CONSTRUCTION

Dimension	ø 64 x 150 mm	
Weight	143 g (0.32 lbs)	
Housing	Polycarbonate	
Base	E39/40	
Operating Temperature	-20°C ~ 50°C (-4°F ~ 122°F)	
Installation Angle	360°	

OPTICS

Lumen Output	4,050 lm			
Efficacy	135 lm/W			
Replacement	MH 70 ~ 100 W			
CCT	5,700 K			
LED Package Life time	50,000 hours (25°C) *LED package life time according to industry standard (LM80). *High operating temperature may shorten life span of LED package and LED lamp.			
CRI	83 Ra			
Beam Angle	330° 400 800 1200			

FEATURES







Save Energy Cost









Mesh Applied



APPLICATION







Park



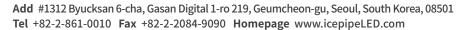
Walkway



Outdoor Parking Lot

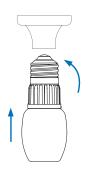


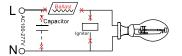
ICEPIPE Corporation





INSTALLATION





Step 1.

Turn off the power before installation. Remove the old ballast, capacitor and ignitor (if existing)



Step 2.

Make sure the alternating current wires are connected to the E26/27 socket directly. (Reattach or replace ground lead if needed.)



Step 3.

Fix the LED into the corresponding socket.

LIGHTING FIXTURE

Recommended















Unsuitable



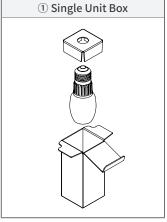


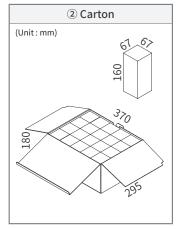


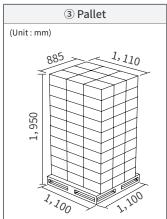
Downlight

PACKING










Туре	① Single Unit Box	② Carton	③ Pallet	20ft Container-Palletized	Remarks
Quantity	1	20	1,800	18,000 (10 Pallets)	1 Pallet
Dimension(mm)	67 x 67 x 160	370 x 295 x 180	1,100 x 1,100 x 1,950	5,500 x 2,200 x 1,950	
GWT(kg)	0.19	4.80	450	4,500	3R x 3R x 10L = 90 carton 20 pcs x 90 carton= 1,800 pcs
СВМ	0.0007	0.02	2.36	23.60	

WARNINGS

- Do not use with direct current and ballast. • This lamp is non-dimmable, do not connect with dimmer.
- If you want to install the lamp on existing fixture, please contact ICEPIPE head office.
- Mesh-applied products are recommended in airtight fixture. Can be used for open type light fixtures after test.
- Please follow the recommended daily operating hours.
- Please read the instruction manual carefully before installation.



* Please refer to our full warranty terms and contact your sales representative for details.





