External Driver

LED FLOOD LIGHT NTB-300C







- · External driver for safe & easy repair
- · Replace MH 800 W
- · Excellent heat dissipation by ICEPIPE FDP technology
- · Various lens options (20°~60°)
- · IP67 (driver & lamp) for outdoor use
- · Eco-friendly & RoHS compliant (UV/Lead/Mercury-free)



SPECIFICATION

• ELECTRICAL

Wattage	300 W
Power Input	AC 220 V
Frequency	50/60 Hz
Power Factor (PF)	> 0.96
THD	< 15%
Protection Circuit	6 kV

CONSTRUCTION

Size	394 x 228 x 118 mm		
Weight	7 kg (Converter, Bracket incl.)		
Material	Aluminum, STS		
Heatsink	Copper ICEPIPE Heatsink		
IP Rating	IP67		
Operating Temperature	-30°C ~ 50°C (-22°F ~ 122°F)		
Installation Angle	360°		

Installation Angle	360°				
OPTICS					
Lumen output	42,000 lm				
Efficacy	140 lm/W				
Replacement	MH 800 W				
ССТ	5,700 K				
LED Package Life time	50,000 시간 (상온 25°C 기준) *LED 칩 수명과 제품 수명은 차이가 있습니다. *사용 온도가 높을 경우 수명이 짧아질 수 있습니다.				
CRI	75 Ra				
Beam Angle	20° 15000 50000 60000	30° (5000)			
	450	CO0 .			

COVER OPTION: Sun visor



TECHNOLOGY

1. FDP Technology

Patent technology of ICEPIPE-Improved heat dissipation by fast heat transfer using FDP



- \cdot Sufficient heat dissipation area
- · ICEPIPE's thermal conductivity = 40,000 W/m·K
- · Less raw materials used reducing the weight and production cost

2. Clamping Technology

Unique heat dissipation technology using directional and elastic clamps

- Mechanical coupling to use oscillating capillary tube heatsink as heat dissipation material
- · Mechanical bonding of heating part and heatsink made excellent durability
- · Pressurized assembly by using elastic deformation of clamp
- · Improved heat dissipation performance and reduced material cost compared to conventional adhesive (epoxy, etc.) bonding methods





Add #1312 Byucksan 6-cha, Gasan Digital 1-ro 219, Geumcheon-gu, Seoul, South Korea, 08501 Tel +82-2-861-0010 Fax +82-2-2084-9090 Homepage www.icepipeLED.com



APPLICATION







Outdoor Parking Lot

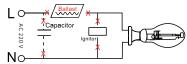
Outdoor Sports Facilities

SMPS

SMPS

INSTALLATION







Step 2.

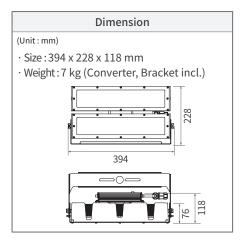
AC 220 \

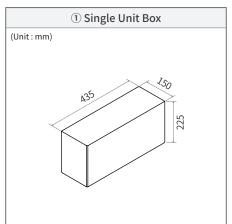
Step 1.

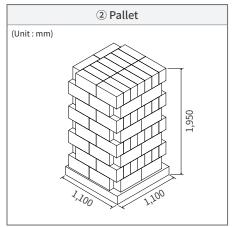
Turn off the power before installation. Remove the old ballast, capacitor and ignitor (if existing)

Connect the wire from the supply to the fixture and make sure the ground from the supply is connected to the ground from the fixture.

PACKING







Туре	① Single Unit Box	② Pallet	20ft Container-Palletized	Remarks
Quantity	1	128	1,280 (10 Pallets)	
Dimension(mm)	435 x 150 x 225	1,100 x 1,100 x 1,950	5,500 x 2,200 x 1,950	[1Pallets]
GWT(kg)	7.5	975.5	9,755	16 x 8 = 128pcs
CBM	0.014	2.36	23.6	

WARNINGS



- This lamp is non-dimmable, do not connect with dimmer.
- Do not install the lamp in an enclosed place.
- Do not install on any other shade that is not provided by ICEPIPE.
- Please follow the recommended daily operating hours.
- Please read the instruction manual carefully before installation.













* Please refer to our full warranty terms and contact your sales representative for details.





