# **LED Bulb OB200-50W**



- LED replacement for 100~175W Metal Halide lamp
- Ultra-high efficacy of 145 lm/W
- Super light and compact design for easy installation and safety
- Milky type cover for glare prevention
- Optimized heat dissipation with Fan circulation system
- Optimized for security light
- Ultraviolet free, no mercury and lead-free RoHS Compliance

## **SPECIFICATION**

#### • ELECTRICAL

Wattage	50 W
Power Input	AC 120 - 277 V
Frequency	50/60 Hz
Power Factor (PF)	> 0.9
THD	< 15%

#### CONSTRUCTION

Dimension	ø 71 x 200 mm
Weight	300 g (0.66 lbs)
Housing	PA6
Base	E39/40
Operating Temperature	-20°C ~ 50°C (-4°F ~ 122°F)
Installation Angle	360°

#### OPTICS

Lumen Output	7,250 lm				
Efficacy	145 lm/W				
Replacement	MH 100 ~ 175 W				
ССТ	5,700 K				
LED Package Life time	50,000 hours (25°C) *LED package life time according to industry standard (LM80). *High operating temperature may shorten life span of LED package and LED lamp.				
CRI	80 Ra				
Beam Angle	330° -120 -120 -120 -120 -120 -120 -120 -120				

## **ICEPIPE** Corporation

www.icepipeLED.com We try to be 30% better

#### Add #1312 Byucksan 6-cha, Gasan Digital 1-ro 219, Geumcheon-gu, Seoul, South Korea, 08501 Tel +82-2-861-0010 Fax +82-2-2084-9090 Homepage www.icepipeLED.com

FEATURES



## APPLICATION



**Residential Area** 

Park



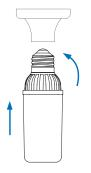
Walkway

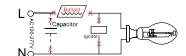






## **INSTALLATION**



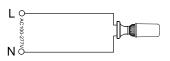


Step 1.

Turn off the power before installation. Remove the old ballast, capacitor and ignitor (if existing)



Make sure the alternating current wires are connected to the E39/40 socket directly. (Reattach or replace ground lead if needed.)



Step 3.

Fix the LED into the corresponding socket.

## **LIGHTING FIXTURE**











Horizontal light fixture

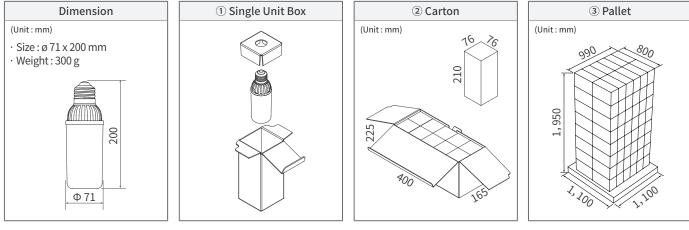
Step 2.



 Unsuitable Unshielded Shade Small fixture



PACKING



Туре	① Single Unit Box	② Carton	3 Pallet	20ft Container-Palletized	Remarks
Quantity	1	10	960	9,600 (10 Pallets)	$\frac{1 \text{ Pallet}}{2 \text{ R x 4 R x 8L} = 96 \text{ carton}}$ $10 \text{ pcs x 96 \text{ carton}} = 960 \text{ pcs}$
Dimension(mm)	76 x 76 x 210	400 x 165 x 225	1,100 x 1,100 x 1,950	5,500 x 2,200 x 1,950	
GWT(kg)	0.36	4.10	408	4,080	
CBM	0.002	0.02	2.36	23.60	

## ▲ WARNINGS

- Do not use with direct current and ballast.
- This lamp is non-dimmable, do not connect with dimmer.
- If you want to install the lamp on existing fixture, please contact ICEPIPE head office.
- Mesh-applied products are recommended in airtight fixture. Can be used for open type light fixtures after test.
- Please follow the recommended daily operating hours.
- Please read the instruction manual carefully before installation.

\* Please refer to our full warranty terms and contact your sales representative for details.

22



### **ICEPIPE** Corporation



Add #1312 Byucksan 6-cha, Gasan Digital 1-ro 219, Geumcheon-gu, Seoul, South Korea, 08501 Tel +82-2-861-0010 Fax +82-2-2084-9090 Homepage www.icepipeLED.com