# **LED HIGH BAY**

## **HB2510-200S**





- · Convenient maintenance with external driver
- · Clamping Technology applied LED high bay
- · High luminous efficacy (140 lm/w)
- · LED replacement for MH 600 W with 70% electricity saving
- · Various cover options and mounting options are available
- · Various beam angle are available with cover lens
- · Ultraviolet free, no mercury and lead-free RoHS Compliance



### **SPECIFICATION**

#### • ELECTRICAL

Wattage	200 W
Power Input	AC 100 - 240 V
Frequency	50/60 Hz
Power Factor (PF)	> 0.96
THD	< 10%
Protection Circuit	6 kV(L-N), 10kV(Line-FG)

#### CONSTRUCTION

Size	ø 276 x 215 mm			
Weight	4 kg			
Material	Polycarbonate, STS			
Heatsink	Copper ICEPIPE Heatsink			
Operating Temperature	-30°C ~ 50°C (-22°F ~ 122°F)			
Installation Angle	360°			

#### OPTICS

Lumen output	28,000 lm
Efficacy	140 lm/W
Replacement	MH 600 W
CCT	5,700 K
LED Package Life time	50,000 hours (25°C)  *LED package life time according to industry standard (LM80).  *High operating temperature may shorten life span of LED package and LED lamp.
CRI	80 Ra
Beam Angle	1100 2200 3300 4400 5500

## ICEPIPE HEATSINK

#### Highly Efficient ICEPIPE heatsink

ICEPIPE heatsink was created by our patented Fluid Dynamic Pressure Technology, which enables heat dissipation 200 times faster (40,000 W/m·K) than that of conventional aluminum (Al) heatsink. Liquid circulation takes place inside the pipe, traveling through the coil and cooling down heat from the LEDs in the most efficient way.



- · The fastest heat transfer rate
- · Efficient air flow
- · Uses light weight copper

### APPLICATION



Factory



Gymnasium



**Swimming Pool** 



Warehouse



#### **ICEPIPE Corporation**

Add #1312 Byucksan 6-cha, Gasan Digital 1-ro 219, Geumcheon-gu, Seoul, South Korea, 08501 Tel +82-2-861-0010 Fax +82-2-2084-9090 Homepage www.icepipeLED.com



## **COVER OPTIONS**

Cover	Diffuser Cover	Cover Lens			Dome Diffuser	Reflector
LIGHT DISTRIBUTION CURVE	1100 2200 3300 4400 \$5600	5000 12000 15000 15000 2600 2000	#500   \$500   1200   1600   2000	990 1800 2700 3600 4500	900 1800 2700 3600 2500	900 11800 2700 3600 4500
Beam Angle	97°	35°	50°	110°	130°	65°

## **INSTALLATION TYPE**







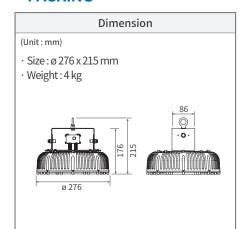
60D Hinge Bracket

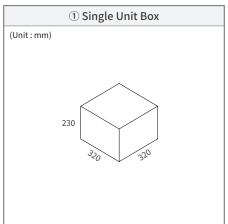


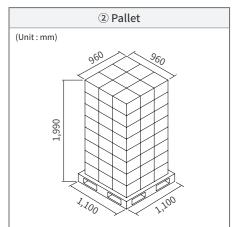
Chain Hinge Bracket

90D Hinge Bracket

## **PACKING**







Туре	① Single Unit Box	② Pallet	20ft Container-Palletized	Remarks	
Quantity	1	72	720 (10 Pallets)		
Dimension(mm)	320 x 320 x 230	1,100 x 1,100 x 1,990	5,500 x 2,200 x 1,990	202001 - 72	
GWT(kg)	GWT(kg) 4.55		3,446	3R x 3R x 8L = 72 pcs	
СВМ	0.023	2.36	23.60		

## **⚠** WARNINGS

- Do not use with direct current and ballast.
- Do not install the lamp in an enclosed place.
- $\bullet$  Do not install on any other shade that is not provided by ICEPIPE.
- Please follow the recommended daily operating hours.
- Please read the instruction manual carefully before installation.











\* Please refer to our full warranty terms and contact your sales representative for details.





Add #1312 Byucksan 6-cha, Gasan Digital 1-ro 219, Geumcheon-gu, Seoul, South Korea, 08501 Tel +82-2-861-0010 Fax +82-2-2084-9090 Homepage www.icepipeLED.com

